

SPECIFICATION SHEET

SPECIFICATION SHEET NO.	R0510- ES1GF00000S400		
DATE	May 10, 2	2024	
REVISION	A0 Updated With Most Recent Data - Official First Release		
DESCRIPTION AND	-	er Fast Recovery Rectifier, 2 Pads, Case SMAF, s, Repetitive Peak Reverse Voltage 400V Max.	
MAIN PARAMETRICS	Average Forward Rectified Current 1.0A Max. Operating Temp. Range -55°C ~+150°C		
	Package in Tape/Reel, 3000pcs/Reel		
	RoHS III/REACH Compliant and Halogen Free (HF)		
CUSTOMER			
CUSTOMER PART NO.			
CROSS REF. PART NO.			
ORIGINAL MFG/PART NO.	MDD Diodes/ES1GF		
PART CODE	ES1GF000	000\$400	

VENDOR APPROVE

Issued/Checked/Approved







DATE: May 10, 2024

CUSTOMER APPROVE	
DATE:	



SMD SUPER FAST RECOVERY RECTIFIER ES1 SERIES CASE SMAF

MAIN FEATURE

- The Plastic Package Carries Underwriters Laboratory Flammability Classification 94V-0
- ROHS

- Low Reverse Leakage
- Glass Passivated Chip Junction
- Built-in Strain Relief, Ideal For Automated Placement
- High Forward Surge Current Capability
- High Temperature Soldering Guaranteed: 250°C/10 Seconds At Terminals
- Surface Mount Package Ideally Suited for Automatic Insertion
- · REACH/RoHS III Complaint and Halogen Free
- · Cross Main Competitor Parts in Market

APPLICATION


· For SMD application

ELECTRICAL CHARACTERISTICS

• See Page 5~ Page 6 For Different Part Code







SMD SUPER FAST RECOVERY RECTIFIER ES1 SERIES CASE SMAF

HOW TO ORDER

• Please follow up Part Code Guide and indicate pat code when you order or RFQ For Custom Specification .

PART CODE GUIDE



CODE	NAME	KEY SPECIFICATION OPTION
ES1	Product Series Code	Super Fast Recovery Rectifier, Forward Current 1.0A
G	Repetitive Peak Reverse Voltage Code	A: 50V Max.; B: 100V Max.; C: 150V Max.; D: 200V Max.; E: 300V Max.; G: 400V Max.; J: 600V Max
FO	Case Code	A0: Case DO-214AC/SMA; B0: Case DO-214AA/SMB; BF: Case SMBF; C0: Case SMC/DO-214AB; F0: Case SMAF; W0: Case SMF/SOD-123FL
0000S	Internal Control Code	Custom letter A~Z, a-z or Digits (0-9)
400	DC Blocking Voltage Code	050: 50V Max.; 100: 100V Max.; 150: 150V Max.; 200: 200V Max. 300: 300V Max.; 400: 400V Max.; 600: 600V Max.



SMD SUPER FAST RECOVERY RECTIFIER ES1 SERIES CASE SMAF

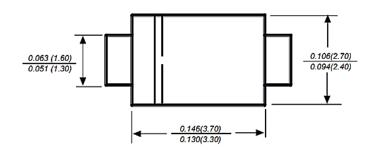
DIMENSION (Unit: Inch/mm)

Image for reference

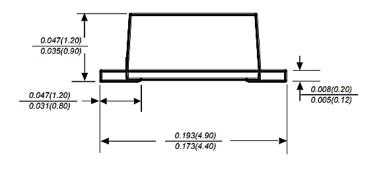


Marking:

See Page -6 Marking List For different Part code

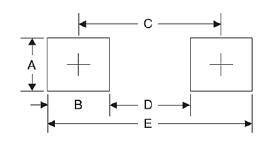


SMAF





Recommend Pad Layout



Symbol	Unit (Inch)	Unit (mm)
А	0.071	1.80
В	0.063	1.60
С	0.150	3.80
D	0.087	2.20
E	0.213	5.40



SMD SUPER FAST RECOVERY RECTIFIER ES1 SERIES CASE SMAF

MECHANICAL DATA

CASE	TERMINALS	POLARITY	MOUNTING POSITION	WEIGHT PER PIECE
JEDEC	Solder plated, Solderable per	Polarity Symbol	Any	0.0018 Ounce,
SMAF Molded	MIL-STD-750,	Marking On		0.064 Grams
Plastic Body	Method 2026	Case		

MAXIMUM RATINGS AND ELECTRICAL CHARACTERISTICS

Ratings at 25 °C ambient temperature unless otherwise specified. Single phase half-wave 60Hz, resistive or inductive load, for capacitive load current derate by 20%.

PARAMETER		SYMBOLS	VALUE	UNITS
Maximum Average Forward Rectified Current		I AV	1.0	А
Peak Forward Surge Current 8.3ms Single Half Sine-wave Superimposed On Rated Load (JEDEC Method)		l fsm	30	A
Maximum DC Reverse Current At Rated DC Blocking Voltage	TA=25°C	l R	5	μА
Maximum Reverse Recovery Time (NOTE 1)		t rr	35	ns
Typical Junction Capacitance (NOTE 2)		СІ	15	pF
Typical Thermal Resistance (NOTE 3)		R өја	60	°C/W
Operating Junction And Storage Tempera	ature Range	T J, T STG	-55 to +150	°C

Note:

- 1. Reverse Recovery Condition IF=0.5A, IR=1.0A, Irr=0.25A
- 2. Measured at 1MHz and Applied Reverse Voltage of 4.0V D.C.
- 3. P.C.B. mounted with 0.2"x0.2"(5.08x5.08mm) Copper Pad Areas



SMD SUPER FAST RECOVERY RECTIFIER ES1 SERIES CASE SMAF

MAXIMUM RATINGS AND ELECTRICAL CHARACTERISTICS FOR DIFFERENT PART CODE

Ratings at 25 °C ambient temperature unless otherwise specified. Single phase half-wave 60Hz, resistive or inductive load, for capacitive load current derate by 20%.

PART CODE	Max. Repetitive Peak Reverse Voltage	Max. RMS Voltage	Max. DC Blocking Voltage	Max. Instantaneous Forward Voltage @1A	Marking List
	V RRM	V RMS	V DC	V F	
			V		
ES1AF00000S050	50	35	50	0.95	ES1AF
ES1BF00000S100	100	70	100	0.95	ES1BF
ES1CF00000S150	150	105	150	0.95	ES1CF
ES1DF00000S200	200	140	200	0.95	ES1DF
ES1EF00000S300	300	210	300	1.25	ES1EF
ES1GF00000S400	400	280	400	1.25	ES1GF
ES1JF00000S600	600	420	600	1.70	ES1JF

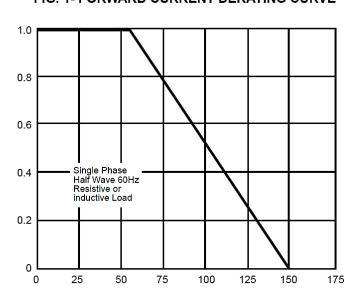


SMD SUPER FAST RECOVERY RECTIFIER ES1 SERIES CASE SMAF

RATINGS AND CHARACTERISTIC CURVES (For Reference Only)

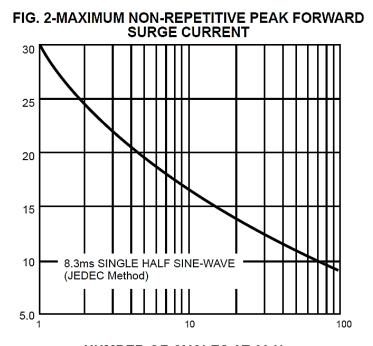
AVERAGE FORWARD RECTIFIED CURRENT AMPERES

FIG. 1- FORWARD CURRENT DERATING CURVE



AMBIENT TEMPERATURE,°C



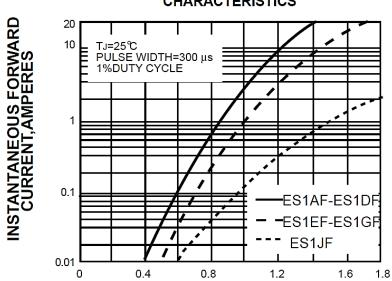


NUMBER OF CYCLES AT 60 Hz

SMD SUPER FAST RECOVERY RECTIFIER ES1 SERIES CASE SMAF

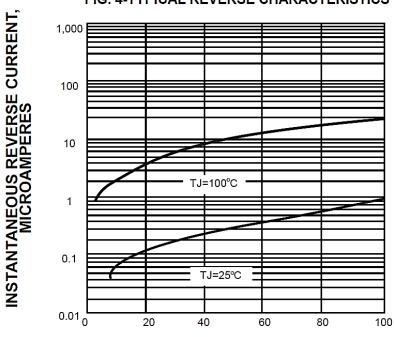
RATINGS AND CHARACTERISTIC CURVES (For Reference Only)

FIG. 3-TYPICAL INSTANTANEOUS FORWARD CHARACTERISTICS



INSTANTANEOUS FORWARD VOLTAGE, VOLTS

FIG. 4-TYPICAL REVERSE CHARACTERISTICS



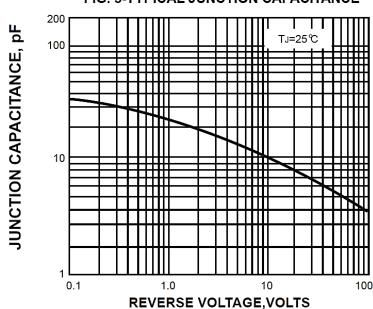
PERCENT OF PEAK REVERSE VOLTAGE,%

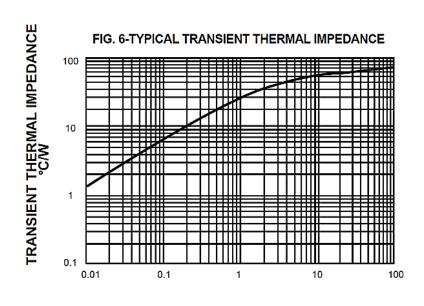


SMD SUPER FAST RECOVERY RECTIFIER ES1 SERIES CASE SMAF

RATINGS AND CHARACTERISTIC CURVES (For Reference Only)

FIG. 5-TYPICAL JUNCTION CAPACITANCE





t,PULSE DURATION,sec.



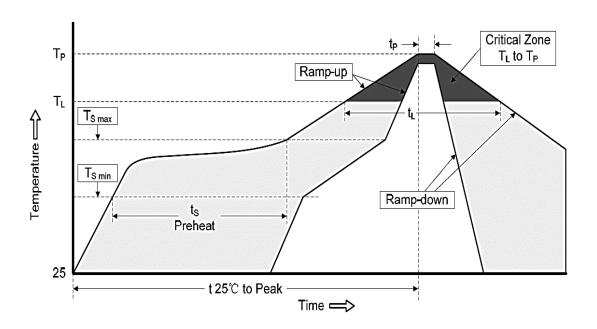
SMD SUPER FAST RECOVERY RECTIFIER ES1 SERIES CASE SMAF

RELIABILITY

NUMBER	EXPERIMENT ITEMS	EXPERIMENT METHOD AND CONDITIONS	REFERENCE DOCUMENTS
1	Solder Resistance Test	Test 260°C± 5°C for 10 ± 2 sec. Immerse body into solder 1/16" ± 1/32"	MIL-STD-750D METHOD-2031.2
2	Solderability Test	230°C ±5°C for 5 sec.	MIL-STD-750D METHOD-2026.1 0
3	Pull Test	1 kg in axial lead direction for 10 sec.	MIL-STD-750D METHOD-2036.4
4	Bend Test	0.5Kg Weight Applied To Each Lead, Bending Arcs 90 °C ± 5 °C For 3 Times	MIL-STD-750D METHOD-2036.4
5	High Temperature Reverse Bias Test	TA=100°C for 1000 Hours at VR=80% Rated VR	MIL-STD-750D METHOD-1038.4
6	Forward Operation Life Test	TA=25°C Rated Average Rectified Current	MIL-STD-750D METHOD-1027.3
7	Intermittent Operation Life Test	On state: 5 min with rated IRMS Power Off state: 5 min with Cool Forced Air. On and off for 1000 cycles.	MIL-STD-750D METHOD-1036.3
8	Pressure Cooker Test	15 PSIG, Ta=121°C, 4 hours	MIL-S-19500 APPENOIXC
9	Temperature Cycling Test	-55°C~+125°C; 30 Minutes For Dwelled Time 5 minutes for transferred time. Total: 10 cycles.	MIL-STD-750D METHOD-1051.7
10	Thermal Shock Test	0°C for 5 minutes., 100°C for 5minutes, Total: 10 cycles	MIL-STD-750D METHOD-1056.7
11	Forward Surge Test	8.3ms Single Sale Sine-wave One Surge.	MIL-STD-750D METHOD-4066.4
12	Humidity Test	Ta=65°C, RH=98% for 1000 hours.	MIL-STD-750D METHOD-1021.3
13	High Temperature Storage life Test	150°C for 1000 Hours	MIL-STD-750D METHOD-1031.5

SMD SUPER FAST RECOVERY RECTIFIER ES1 SERIES CASE SMAF

SUGGESTED REFLOW PROFILE - For Reference Only



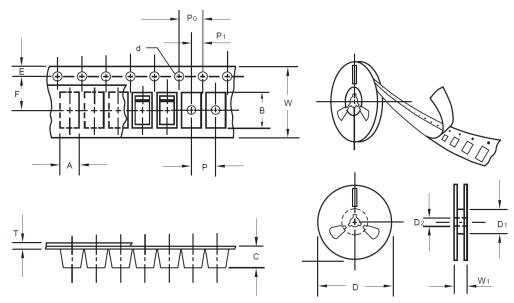
PROFILE FEATURE		PB-FREE ASSEMBLY
Average Ramp-up Rate (Ts Max to Tp)		3°C/second Max
Preheat	Temperature Min (Ts Min.)	150°C
	Temperature Max (Ts Max.)	200°C
Time (ts Min. to ts Max.)		60 ~ 180 seconds
Time maintained above	Temperature (TL)	217°C
	Time (tL)	60 ~ 150 seconds
Peak/Classification Temperature (Tp)		260 °C
Time within 5°C of actual Peak Temperature (tp)		20 ~ 40 seconds
Ramp-down rate		6 °C /Second Max.
Time 25 °C to Peak Temperature		8 minutes Max.
Suggest reflow times		3 Times Max.

5/10/2024 11

SMD SUPER FAST RECOVERY RECTIFIER ES1 SERIES CASE SMAF

TAPE/REEL (Unit: mm)

All Devices are packed in accordance with EIA standard RS-481-A and specifications.



ITEM	SYMBOL	TOLERANCE	SMAF
Carrier width	A	0.1	2.80
Carrier Length	В	0.1	4.75
Carrier Depth	С	0.1	1.42
Sprocket hole	d	0.05	1.50
7" Reel outside diameter	D	2.0	178.00
7" Reel inner diameter	D1	Min.	54.40
Feed hole diameter	D2	0.5	13.00
Sprocket hole position	E	0.1	1.75
Punch hole position	F	0.1	5.05
Punch hole pitch	Р	0.1	4.00
Sprocket hole pitch	PO PO	0.1	4.00
Embossment center	P1	0.1	2.00
Overall tape thickness	Т	0.1	0.30
Tape width	W	0.3	8.00
Reel width	W1	1.0	12.30
MPQ/Reel	3000pcs/Reel		•



SMD SUPER FAST RECOVERY RECTIFIER ES1 SERIES CASE SMAF

IMPORTANT NOTES AND DISCLAIMER

- ROHS COMPLIANCE: The levels of RoHS restricted materials in this product are below the maximum
 concentration values (also referred to as the threshold limits) permitted for such substances, or are used in an
 exempted application, in accordance with EU RoHS Directive (EU) 2015/863 EC (RoHS3). RoHS Test Report for
 this product can be obtained can be obtained at Download Center.
- REACH COMPLIANCE: REACH substances of high concern (SVHCs) information is available for this product.
 Since the European Chemical Agency (ECHA) has published notice of their intent to frequently revise the SVHC listing for the foreseeable future, REACH Test Report for this product can be obtained can be obtained at Download Center.
- All Product parametric performance is indicated in the Electrical Characteristics for the listed herein test
 conditions, unless otherwise noted. Product performance may not be indicated by the Electrical
 Characteristics if operated under different conditions.
- 4. NextGen Component, Inc (*NextGen*) reserves the right to make changes to this document and its products and specifications at any time without notice. Customers should obtain and confirm the latest product information and specifications before final design, purchase or use.
- 5. NextGen makes no warranty, representation or guarantee regarding the suitability of its products for any particular purpose, not does NextGen assume any liability for application assistance or customer product design.
- 6. NextGen does not warrant or accept any liability with products which are purchased or used for any unintended or unauthorized application. No license is granted by implication or otherwise under any intellectual property rights of NextGen.
- NextGen products are not authorized for use as critical components in life support devices or systems without
 express written approval by NextGen.
- 8. NextGen requires that customers first obtain an RMA (Returned Merchandise Authorization) number prior to returning any products. Returns must be made within 30 days of the date of invoice, be in the original packaging, unused and like-new condition. At the time of quoting or purchasing, a product may say that it is

Non-Cancelable/ Non-Returnable (NCNR). These products are not returnable and not refundable. 5/10/2024