

SPECIFICATION SHEET

SMD SAW RESONATOR 4 PADS 5035 TYPE SIR SERIES

SPECIFICATION SHEET NO.	S0318 - SIR318M000S041						
ORIGINAL MFG/PART NO.	TGS Crystals/SIR 318.0ME TLF/R318S41						
NEXTGEN PART CODE	SIR318M000S041	SIR318M000S041 Indicate This Code For RFQ /Order					
DATE	Mar. 18, 2025						
REVISION	A2	Updated With Most Recent Data					
DESCRIPTION AND	SMD SAW Resonator, 4 P	ads, 5035 Type, SIR Series					
MAIN PARBMETRICS	Case Code QCC4A, Dimer	nsion L5.0*W3.5*H1.5mm					
	Center Frequency 318.000MHz; Frequency Tolerance \pm 50KHz						
	Insertion Loss: 1.2dB Typical, 1.8dB Max.						
	Operating Temp. Range -40°C ~ +85°C						
	Reflow Profile Condition 260°C Max.						
	Package in Tape/Reel, 1000pcs/Reel						
	REACH/RoHS/RoHS III Compliant						
CUSTOMER							
CUSTOMER PART NUMBER							
CROSS REF. PART NUMBER							
МЕМО							
	<u> </u>						

VENDOR APPROVE

Issued/Checked/Approved







Effective Date: Mar. 18, 2025

CUSTOMER APPROVE	
Date:	

sales@NextGenComponent.com

3/18/2025

NextGen Components, Inc.
sales@NextGe



SMD SAW RESONATOR 4 PADS 5035 TYPE SIR SERIES

MAIN FEATURE

- SMD SAW Resonator 5035 Type 4 Pads
- Ceramic Case Dimension L5.0*W3.5*H1.5mm
- Low-loss SAW Resonator
- One Port SAW Resonator
- Package Code QCC4A
- Ceramic Package For Surface Mounted Technology (SMT)
- Electrostatic Sensitive Device (ESD)
- Moisture Sensitivity Level (MSL) 1
- Short Lead time
- · Cross Competitors Parts and More
- REACH/RoHS/RoHS III Compliant



Image shown is a representation only. Exact specifications should be obtained from the product dimension.





APPLICATION

- Bluetooth, Wireless Communication Set
- · Communication Electronics

ELECTRICAL CHARBCTERISTICS

- See Page 5
- All Products Parameters are Subject To NextGen Components' Final Confirmation.

SMD SAW RESONATOR 4 PADS 5035 TYPE SIR SERIES

HOW TO ORDER

Please Follow Up Part Code Guide And Indicate NextGen Part Code <u>SIR318M000S041</u> For RFQ and Order.

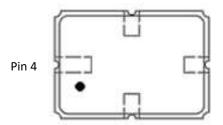
PART CODE GUIDE



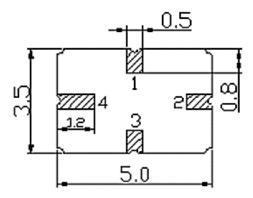
CODE	NAME	KEY SPECIFICATION OPTION
SIR	Series Code	SMD SAW Resonator, 4 Pads, 5035 Type, Case Code QCC4A, Case Dimension L5.0*W3.5*H1.5mm
318M0	Frequency Range Code	318M0: 318.000MHz
00S041	Internal Control Code	Letter A~Z, a~z or Digits (1-9)
XX	Special/Custom Parameters Code	Blank: N/A XX: Letter A~Z, a~z or Digits (0~9) for Special/Custom Parameters

DIMENSION - Unit: mm, L5.0*W3.5*H1.5mm, Case code QCC4A, 5035 Type



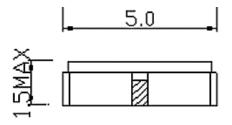


Bottom View



PIN NO.	CONFIGURATION
1	Input/Output
3	Output/Input
2, 4	Case Ground

Side View



SMD SAW RESONATOR 4 PADS 5035 TYPE SIR SERIES

MAX. RATING & CHARACTERISTICS - At 25±2°C Ambient Temperature Unless Otherwise Specified.

PARAMETER	SYMBOLS	VALUE	UNITS
RF Power Level	Р	15	dBm
DC Voltage	VDC	±30	V
Operating Temperature Range	Та	-40 to +85	°C
Storage Temperature Range	Tstg	-40 to +85	°C

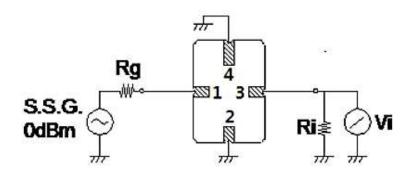
ELECTRONICAL CHARACTERISTICS

1) Test Temperature: $25^{\circ}C\pm2^{\circ}C$ 2) Terminating source impedance: 50Ω 3) Terminating load impedance: 50Ω .

PARAMETER		SYMBOLS	CHARACTERISTICS				
			MIN.	TYPICAL	MAX.	UNIT	
Center Freque	ency- Absolute Frequency	FC	-	318.000	-	MHz	
Frequency To	lerance from 318.000MHz	∆fc	-	±50	-	KHz	
Insertion Loss		IL	-	1.2	1.8	dB	
Quality	Unloaded Q	Qυ	-	16461	-		
Factor	50Ω Loaded Q	QL	-	1777	-		
Frequency Aging	Absolute Value during the 1 st Year	fA	-	≤10	-	ppm/yr	
DC Insulation	Resistance between Any Two Pins		1.0		ΜΩ		
	Motional Resistance	RM	-	12	22	Ω	
RF Facility land	Motional Inductance	LM	-	99.7	-	μН	
Equivalent RLC Model	Motional Capacitance	СМ	-	2.61	-	fF	
	Static Capacitance	Co	3.4	3.7	4.0	pF	

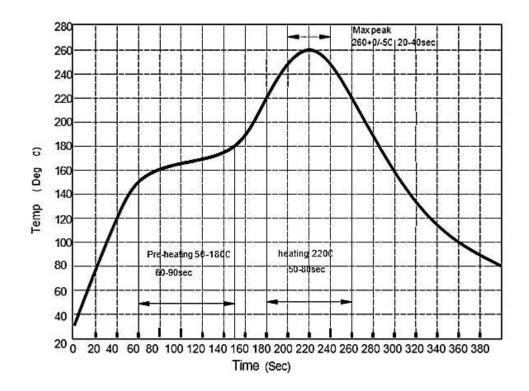


MEASUREMENT CIRCUIT – FOR REFERENCE ONLY



Rg=Ri=50Ω

RECOMMENDED SOLDERING PROFILE – FOE REFERENCE ONLY

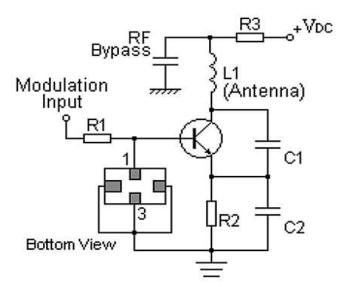


3/18/2025 6

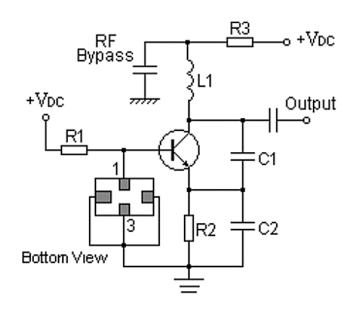


SMD SAW RESONATOR 4 PADS 5035 TYPE SIR SERIES

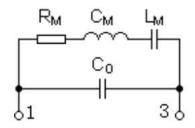
TYPICAL LOW-POWER TRANSMITTER APPLICATION - FOE REFERENCE ONLY



TYPICAL LOCAL OSCILLATOR APPLICATION - FOE REFERENCE ONLY



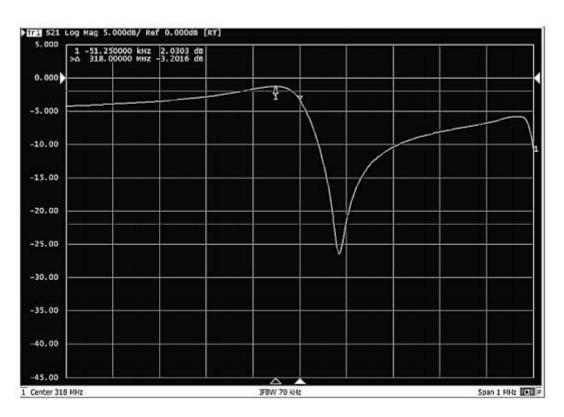
EQUIVALENT LC MODEL – FOR REFERENCE ONLY



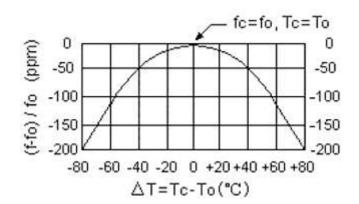
3/18/2025

7

FREQUENCY RESPONSE – FOR REFERENCE ONLY



TEMPERATURE CHARACTERISTICS – FOR REFERENCE ONLY



 Note: The curve shown above accounts for resonator contribution only and does not include LC component temperature contributions.



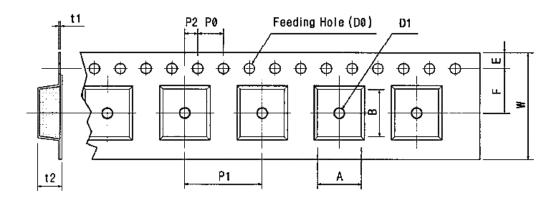
SMD SAW RESONATOR 4 PADS 5035 TYPE SIR SERIES

RELIABILITY CHARACTERISTICS

TEST ITEMS	TEST METHOD AND CONDITIONS
Temperature	• Temperature: 85°C \pm 2°C, Duration: 250h , Recovery time: 2h \pm 0.5h
Storage	• Temperature: $-40^{\circ}\text{C} \pm 3^{\circ}\text{C}$, Duration: 250h ,Recovery time: $2\text{h} \pm 0.5\text{h}$
Humidity Test	• Conditions: 60°C±2°C , 90~95% RH, Duration: 250h
Thermal Shock	Heat cycle conditions: TA=-40°C±3°C, TB=85°C±2°C, t1=t2=30min,
	• Switch time: ≤3min, Cycle time: 100 times,
	Recovery time: 2h±0.5h.
Vibration Fatigue	• Frequency of vibration: 10~55Hz, Amplitude:1.5mm
	Directions: X,Y and Z, Duration: 2h
Drop Test	Cycle time: 10 times, Height: 1.0m
Solderability	• Temperature: 245°C±5°C, Duration: 3.0s5.0s, Depth: DIP2/3 , SMD1/5
Resistance to	Thickness of PCB:1mm , Solder condition: 260°C±5°C , Duration: 10±1s
Soldering Heat	 Temperature of Soldering Iron: 350°C±10°C, Duration: 3~4s,
	Recovery time : 2 ± 0.5h
Remarks	As a result of the particularity of inner structure of SAW products, it easy to be
	breakdown by electrostatic, so we should pay attention to ESD protect in the test.
	Static voltage between signal load and ground may cause deterioration and
	destruction of the component. Please avoid static voltage.
	Ultrasonic cleaning may cause deterioration and destruction of the
	component. Please avoid ultrasonic cleaning.
	Only leads of component may be soldered. Please avoid soldering another
	part of component.
	There is a close relationship between the device's performance and matching
	network. The specifications of this device are based on the test circuit shown
	above. L and C values may change depending on board layout. Values shown
	are intended as a guide only.



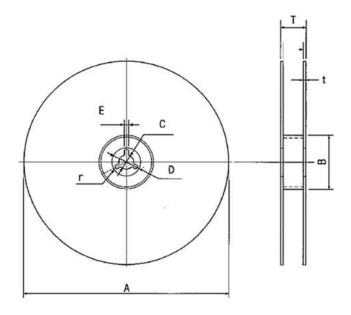
TAPE DIMENSION - Unit: mm, All Devices are packed in accordance with EIA standard RS-481-2.



Tape Running Direction

w	F	E	P0	P1	P2	D0	D1	t1	t2	А	В
12.0	5.50	1.75	4.00	8.00	2.00	Ø1.5±	Ø1.5±	0.30	1.90	3.70	5.20
±0.30	±0.10	±0.10	±0.10	±0.10	±0.10	0.10	0.25	±0.01	±0.05	±0.10	±0.10

REEL DIMENSION - Unit: mm, 1000pcs/Reel.



Α	В	С	D	E	т	t
Ø178.0±2.0	Ø60.0±0.5	Ø13.0±0.5	Ø21±0.8	2.00±0.5	15.4±1.00	0.31 Max.

SMD SAW RESONATOR 4 PADS 5035 TYPE SIR SERIES

IMPORTANT NOTES AND DISCLAIMER

- ROHS COMPLIANCE: The levels of RoHS restricted materials in this product are below the maximum
 concentration values (also referred to as the threshold limits) permitted for such substances, or are used in an
 exempted application, in accordance with EU RoHS Directive (EU) 2015/863 EC (RoHS3). RoHS Test Report for
 this product can be obtained can be obtained at Download Center.
- REACH COMPLIANCE: REACH substances of high concern (SVHCs) information is available for this product.
 Since the European Chemical Agency (ECHA) has published notice of their intent to frequently revise the SVHC listing for the foreseeable future, REACH Test Report for this product can be obtained at Download Center.
- All Product parametric performance is indicated in the Electrical Characteristics for the listed herein test
 conditions, unless otherwise noted. Product performance may not be indicated by the Electrical
 Characteristics if operated under different conditions.
- 4. NextGen Component, Inc (*NextGen*) reserves the right to make changes to this document and its products and specifications at any time without notice. Customers should obtain and confirm the latest product information and specifications before final design, purchase or use.
- 5. NextGen makes no warranty, representation or guarantee regarding the suitability of its products for any particular purpose, not does NextGen assume any liability for application assistance or customer product design.
- 6. NextGen does not warrant or accept any liability with products which are purchased or used for any unintended or unauthorized application. No license is granted by implication or otherwise under any intellectual property rights of NextGen.
- 7. NextGen products are not authorized for use as critical components in life support devices or systems without express written approval by NextGen.
- 8. NextGen requires that customers first obtain an RMA (Returned Merchandise Authorization) number prior to returning any products. Returns must be made within 30 days of the date of invoice, be in the original packaging, unused and like-new condition. At the time of quoting or purchasing, a product may say that it is Non-Cancelable/ Non-Returnable (NCNR). These products are not returnable and not refundable.

3/18/2025 11